

INTERNATIONAL JOURNAL OF TRANSFORMATIONS IN BUSINESS MANAGEMENT

e-ISSN: 2231-6868, p-ISSN:2454-468X


Employability of Big Data Tools and Techniques for Efficacious Approaches to Analytics of Real World Business Scenarios

> Ruchika Chakravarti Delhi Technological University (DTU), New Delhi

Paper Received: 08th May, 2021; Paper Accepted: 15th June, 2021; Paper Published: 24th June, 2021

How to cite the article:

Ruchika Chakravarti, Employability of Big Data Tools and Techniques for Efficacious Approaches to Analytics of Real World Business Scenarios, IJTBM, April-June 2021, Vol 11, Issue 2; 83-93



83

ABSTRACT

Information is turning into an essential asset in the current science and development. Sadly, much is available what's more, set aside data that isn't used today. This data is known as dull data. Huge information is said to offer exceptional levels of business information concerning the penchants for purchasers and adversaries, broadcasting an upset in how organizations are composed and run. Associations endeavour to accomplish an upper hand through enormous information and business examination apparatuses. This paper discusses how dull information is utilized in associations and the advancements developed in the plan of action. We have investigated familiarity with dull information and how we can carry them out in the business model.

I. INTRODUCTION

As of late, huge information and logical business methodologies have been made to investigate a massive volume of information from different business affiliations. Likewise, every business needs a speedier perception of making volumes of the critical worth-based resource. This is the brilliance of streaming appraisal and is progressed by recognizing what (making sense of), understanding the inspiration driving why it worked out (illustrative), guessing what exactly may happen (wise) and, eventually, picking how to influence future events (prescriptive). The terabytes of dim information inside the undertaking are at risk of broadening emphatically as an always expanding number of affiliations examine colossal data and online media drives. Adventures have been managing gigantic game plans of data for quite a while; notwithstanding, lately, "large information" has become a famous articulation.

84

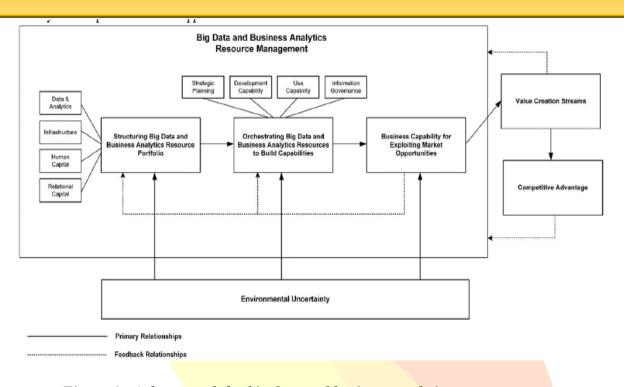


Figure 1 : A framework for big data and business analytics resource management

Various affiliations, including oversaw associations. orchestrating are huge information drives. The meaning of large information keeps on advancing. Depictions, for example, "volume, speed and assortment" " 5 and the "Outskirts of an affiliation's ability to store process and dissect " "6 information are emerging out of analyst firms. Enormous information reflects not exactly how an affiliation perceives, explores and uses the data. It directs inside its association, yet moreover, data that was as of late remembered to be challenging to reach, including data from new wellsprings of information that could lie outside the control of a relationship, to make business decisions. It's connected to figuring out information that - so far – was exorbitantly expensive, unnecessarily drawn-out or excessively hard

even to consider getting as well. Huge information and business examination projects normally utilize key preparation and data to be administered and information examination in different foundations to oversee the large information with business examination to investigate the market potential open doors.

II. BIG DATA & TECHNOLOGY EVOLVED IN RECENT DAYS

This survey expects various assessments concerning colossal data and business examination methodologies, which help further foster business navigation, applications, and open investigation challenges. Other than the survey attempts, we notice the enormous benefits colossal data has obtained to associations made and

how they reproduced by local business affiliations. Also, this study States the difficulties confronting huge information investigation, centring on information security and the board.

In this paper, we have talked about different ways huge information is utilized in various innovations. Be that as it may, business investigation and business knowledge vary in reason and approaches utilized for each of the illustrative, prescient, symptomatic and prescriptive investigation.

1) Business Analytics (BA): according to a paper distributed lately [28], BA is passed plain investigation. It successively applies a blend of expressive (what's happening), farsighted (why something is happening, what late crazes could exist, what will happen immediately), characteristic (why did it happen), and prescriptive examination (what is the best course for the future) to produce new, uncommon and critical information that further develops quantifiable business execution, as shown in

Figure 1. Separated data can be gotten from business reports, informational collection, and business data set aside in the cloud. Business assessment processes integrate results about business knowledge and hope to explain why the results happen reliant upon the examination.

2) Business Intelligence (BI): This spotlights questioning and detailing and can incorporate revealed data from a business investigation (BA) approach.

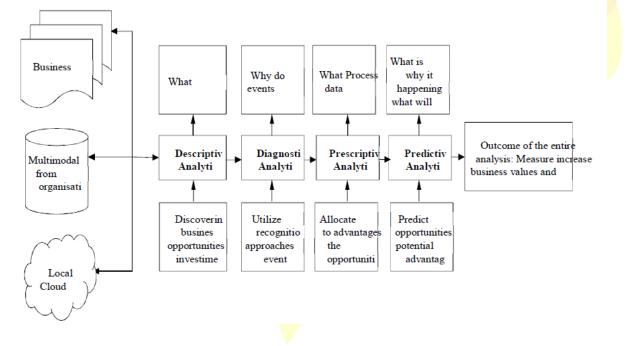


Figure 2 Business analytics process.

86

Previously, involved BA and BI for coordinating information in a DBMS-based model to report and get what happened in the past [28]. With the advancement of huge information, they can be engaged with close assessment systems to give opportunities to isolate important information from data by using logical cycles and devices. Financial matter in business assessment and business information has been shown by different examinations as shown in progressing examinations 33]. [32, What's more, productive business information and assessment applications have, like manner, been accounted for in a broad range of adventures, from clinical benefits and to critical IT aeroplanes and media transmission firms [34]. Best records by affiliations that send enormous information for assessment are, for the most part, seen in developed Consequently, countries. enormous victories have not been seen for associations in an arising country. (IDC) in 2011, the business assessment was the second Data Innovation (IT) required for enormous undertakings that year [35]. The above outline communicates the whole working of business and multimodal affiliation and its impact on the coherent business cycle.

a) Distributed Computing: It relies upon an open-source Framework that gives direct admittance To long stretch storing data

b) Flash Memory - To further develop access time to information [17]

c) Mobile Devices - Make a huge piece of the tremendous data and likewise get yields from enormous data game plans.

d) Cloud Computing: This made one more way for limit, databases, and organizations into the cloud and offers unprecedented access for rapidly sending gigantic data courses of action.

e) Data Investigation: This integrates data grouping, status, and dealing with, analyzing and imagining the immense degree data to make unique information for business knowledge.

f) In-memory Applications are used to assemble the execution of the informational collection [12].

III. ACTIVITIES INVOLVED IN PROCESSING DARK DATA.

Ought to see the advantages of making a move through financial matters, consistence or efficiency.

1) Economic advantages can diminish storing costs by discarding monotonous organizations or devices. Affiliations setting out on an establishment modernization drive can begin highlighting spaces of hold assets by finishing exorbitant rack product programming that sits underused, nonetheless, causes yearly upkeep charges and by redirecting hardware overhaul costs into current, cloud-based organizations.

2) Compliance advantages might integrate a cut-down risk of technique break by keeping obsolete information past its arranged upkeep period or diminished risk of fines by taking care of overseen information like conspicuous information (PII) beyond reasonably gotten systems. The risk of approvals that result from insufficient or misguided revelation during survey or eDiscovery may, in like manner, be diminished

3) can achieve efficiency benefits by taking conceivably bewildering, old out or duplicated wellsprings of information from the fingertips of your clamouring information labourers For any business, data is basic since it holds the method for managing the association, attracting new clients and increasing advancement. Keeping that in mind, the huge data is a gigantic business. Faint data isn't just a little piece of gigantic data. It is the best cut of the pie and holds a gigantic proportion of the potential for the people who can deal with it [13]. Nonetheless, the fundamental issue to recognize about dull data is that it doesn't have to stay faint. When faint data is used to secure pieces of information, the data becomes huge and is by and by not dull.

IV. INSTRUCTIONS TO START AND BUILD UP ON CURRENT DATA

By and large, the associations are unaware of the dull information's presence. Along these lines, there is a need to raise the cognizance of presence and openings that can arise out of the faint data before all else. In this manner, the system that will maintain faint data assessment ought to be set up. Making an Information Lake system is lean toward a course of action that will move gigabytes of data from various regions. This new amassing will keep all data in one facilitated structure, where it will be quite easy to get to and not be forgotten again. Given our past involvement with numerous information arranged projects [21][26][27][32][36], the accompanying technique is proposed:

1) Get Access: Getting administrative induction to everything, including all servers, hard drives and a few different storerooms used

2) Search for Information: Look and perceive all open data sources. Look at the applications, devices, and individuals gatherings, and cycles.

3) Catalog Information: Dissect and arrange all data that is used by recognized data sources, integrating the data set aside in friendly informational collections, logs, text data, media data, IoT streams, IoT metadata,

assessing data, and anything other data that is taken care of.

4) Security and Protection: In this movement ought to perceive all legality issues, and for all datasets, the assessment of ought to lead to wellbeing and insurance issues.

5) Determine the Worth: The business needs to sort out which questions are the most basic to be tended to first. Recognize datasets that will maintain answers to these requests.

6) Move the Information: Store all or an enormous part of the data in the brought-together Information Lake.

this 7) Expand the Information: In movement, the goal is to view as expecting there is extra huge data that is recognized or assembled at this point, not set aside. Models include: some sensor data, moderate data, extra, more positive log data, or data that is accessible yet isn't digitalized. These exercises will require additional effort, so they will require some measure of the value of this data related to the expense of getting it.

8) Interlink the Data: Information assembled comes from different applications and sources and, generally, isn't interlinked. We need to recall that data, as well as relations, convey information. Generally speaking, this information can be fundamental for the business cycles and models since it interfaces around two special bits of the business.

9) Link To External Data: Connect the data with the external data sources like environmental conditions, geolocations, stock exchange, news, and immense public and open instructive records like DBpedia or Wikipedia.

10) Create New Data-Driven Applications: considering the business needs, make new data-driven applications. Generally speaking, this cycle can use estimations and AI to separate the data (gathering, PCA, eccentricity acknowledgement, peculiarity distinguishing proof) or make new models for estimates. It should give a great complement to data portrayal to talk about the results with the clients enough.

V. UTILIZATIONS OF BIG DATA AND BUSINES<mark>S ANALYTICS</mark>

Various areas of business and adventures have benefitted from large information assessment propels. These application districts integrate clinical benefits, telecom, network improvement, travel evaluation, retail, financial organizations, and energy usage [4,56] to allude to a couple. These districts make a huge measure of data requiring a major information examination process for the strong and capable route. 1) Healthcare: Further created prosperity is critical for the financial turn of events and extraordinary physical and mental prosperity.

The clinical business creates a gigantic measure of information that can use to redesign dynamics by the two subject matter experts and other prosperity specialists. Furthermore, utilizing a lot of information in clinical consideration can help with an ongoing assessment of patients. There is a lot of investigation in this regard and reach from variation non-basic to disappointment structure to assist data with maturing, compromise and assessment to tireless noticing for early acknowledgement of an environmental a condition that could set off asthma attack [26,29].

2) Network Optimization: Big information and insightful business methodologies can be utilized to create a useful climate. This, thus, will make the practical model in which they can Make a substance-driven assessment, organization traffic evaluation. and motioning to guarantee productive help development and nature of association transport. Network directors can consolidate plans to collect, store and investigate client information or centre affiliation information for effective hailing, anticipate traffic arrangement, network over inconvenience, insightful affiliation streamlining, altered self-game plan of the affiliation and sagacious transportation improvement [23]

VI. CONCLUSION

In this paper, we have examined the latest things and advances connected with dim information in the huge information area. We have summarised the different ways enormous and dull information are utilized in various advances and activities engaged with carrying out these associations. By carrying out huge information with a business examination device, we have given greater efficiency, and in this way guarantee, we only utilize low information.

IJTBM

REFERENCE

- Abbasi, A., Sarker, S., & Chiang, R. H. (2016). Big Data Research in Information Systems: Toward an Inclusive Research Agenda. Journal of the association for information systems, 17(2).
- Agrawal, D., Das, S., & El Abbadi, A. (2011). Big data and cloud computing: current state and future opportunities. Paper presented at the Proceedings of the 14th International Conference on Extending Database Technology.
- 3. Akter, S., & Wamba, S. F. (2016). Big data analytics in E-commerce: a systematic review and agenda for future research. Electronic Markets, 26(2), 173-194.
- 4. Ashrafi, A., Ravasan, A. Z., Trkman, P., & Afshari, S. (2019). The role of business analytics capabilities in bolstering firms' agility and performance. International Journal of Information Management, 47, 1-15.
- 5. Atzori, L., Iera, A., & Morabito, G. (2010). The internet of things: A survey. Computer Networks, 54(15), 2787-2805.
- 6. Brown, B., Chui, M., & Manyika, J. (2011). Are you ready for the era of 'big data'? McKinsey Quarterly, 4(1), 24-35.
- Chen, D. Q., Preston, D. S., & Swink, M. (2015). How the use of big data analytics affects value creation in supply chain management. Journal of Management Information Systems, 32(4), 4-39.
- 8. Chen, H., Chiang, R. H., & Storey, V. C. (2012a). Business intelligence and analytics: From big data to big impact. MIS quarterly, 36(4), 1165-1188.
- 9. Chen, H., Chiang, R. H., & Storey, V. C. (2012b). Business intelligence and analytics: From big data to big impact. MIS quarterly, 36(4).
- 10. Chiang, R. H., Grover, V., Liang, T.-P., & Zhang, D. (2018). Strategic value of big data and business analytics. In: Taylor & Francis.
- 11. Chung, W., & Zeng, D. (2018). Dissecting emotion and user influence in social media communities: An interaction modeling approach. Information & Management.
- 12. Conboy, K., Dennehy, D., & O'Connor, M. (2018). 'Big time': An examination of temporal complexity and business value in analytics. Information & Management.

INTERNATIONAL JOURNAL OF TRANSFORMATIONS IN BUSINESS MANAGEMENT

- 13. Conboy, K., Mikalef, P., Dennehy, D., & Krogstie, J. (2019). Using business analytics to enhance dynamic capabilities in operations research: A case analysis and research agenda. European Journal of Operational Research.
- 14. Constantiou, I. D., & Kallinikos, J. (2015). New games, new rules: big data and the changing context of strategy. Journal of Information Technology, 30(1), 44-57.
- 15. Côrte-Real, N., Ruivo, P., & Oliveira, T. (2019). Leveraging Internet of Things and Big Data Analytics Initiatives in European and American Firms: Is data quality a way to extract business value? Information & Management.
- 16. Demoulin, N. T., & Coussement, K. (2018). Acceptance of text-mining systems: The signaling role of information quality. Information & Management.
- 17. Dong, J. Q., & Yang, C.-H. (2018). Business value of big data analytics: A systems-theoretic approach and empirical test. Information & Management, 103124.
- 18. Dremel, C., Herterich, M. M., Wulf, J., & Vom Brocke, J. (2018). Actualizing big data analytics affordances: A revelatory case study. Information & Management.
- Dubey, R., Gunasekaran, A., Childe, S. J., Blome, C., & Papadopoulos, T. (2019). Big Data and Predictive Analytics and Manufacturing Performance: Integrating Institutional Theory, Resource-Based View and Big Data Culture. British Journal of Management, 30(2), 341-361.
- 20. George, G., Haas, M. R., & Pentland, A. (2014). Big data and management. In: Academy of Management Briarcliff Manor, NY.
- 21. Günther, W. A., Mehrizi, M. H. R., Huysman, M., & Feldberg, F. (2017). Debating big data:A literature review on realizing value from big data. The Journal of Strategic Information Systems.
- 22. Gupta, M., & George, J. F. (2016). Toward the development of a big data analytics capability. Information & Management, 53(8), 1049-1064.
- 23. Herschel, R., & Miori, V. M. (2017). Ethics & big data. Technology in Society, 49, 31-36.
- 24. Hindle, G., Kunc, M., Mortensen, M., Oztekin, A., & Vidgen, R. (2019). Business Analytics: Defining the field and identifying a research agenda. In: Elsevier.
- 25. Hindle, G. A., & Vidgen, R. (2018). Developing a business analytics methodology: A case study in the foodbank sector. European Journal of Operational Research, 268(3), 836-851.

INTERNATIONAL JOURNAL OF TRANSFORMATIONS IN BUSINESS MANAGEMENT

- Hodgkinson, G. P., & Healey, M. P. (2011). Psychological foundations of dynamic capabilities: reflexion and reflection in strategic management. Strategic management journal, 32(13), 1500-1516.
- 27. Janssen, M., van der Voort, H., & Wahyudi, A. (2017). Factors influencing big data decisionmaking quality. Journal of Business Research, 70, 338-345.
- 28. Ji, C., Li, Y., Qiu, W., Awada, U., & Li, K. (2012). Big data processing in cloud computing environments. Paper presented at the 2012 12th international symposium on pervasive systems, algorithms and networks.
- 29. Kim, H. (2015, August 13-15). Big data: The structure and value of big data analytics. Paper presented at the Proceedings of the Twenty-First Americas Conference on Information Systems, Puerto Rico.
- 30. LaValle, S., Lesser, E., Shockley, R., Hopkins, M. S., & Kruschwitz, N. (2011). Big data, analytics and the path from insights to value. MIT slogan management review, 52(2), 21.

IJTBM

INTERNATIONAL JOURNAL OF TRANSFORMATIONS IN BUSINESS MANAGEMENT